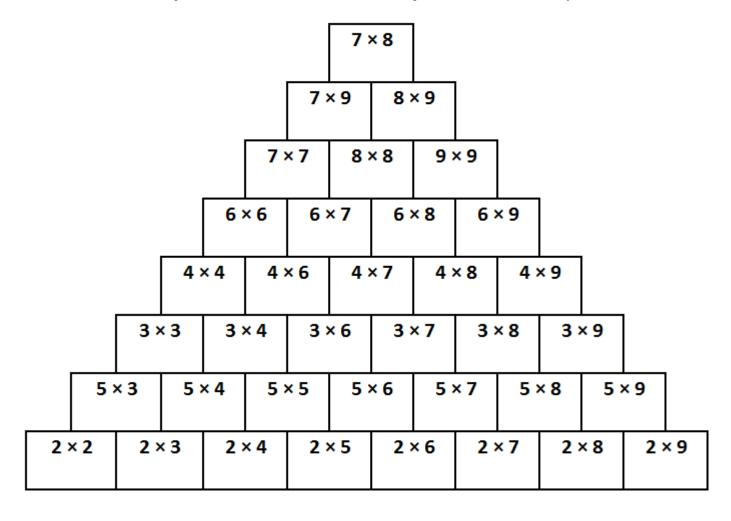
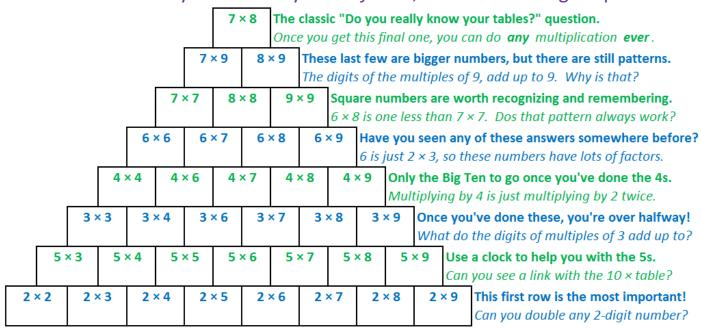
There are only 36 different one-digit multiplication facts to learn. Become fluent with the bottom row first, then move upwards.

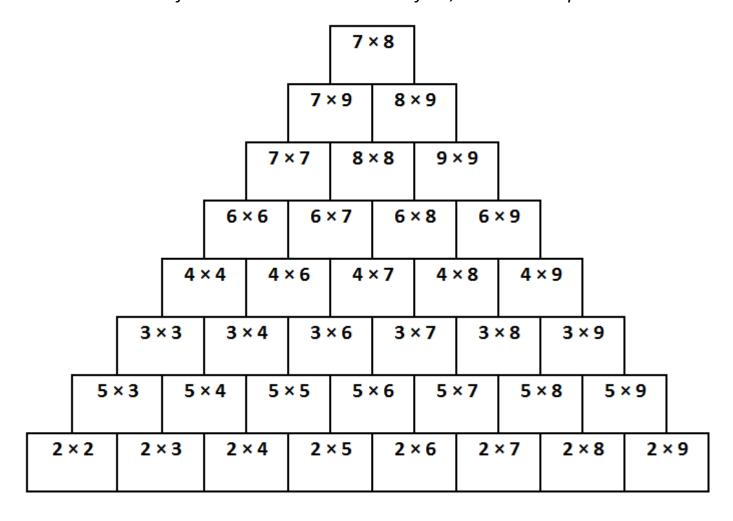


Tick off boxes when you are sure you are *fluent*, and start looking for patterns:

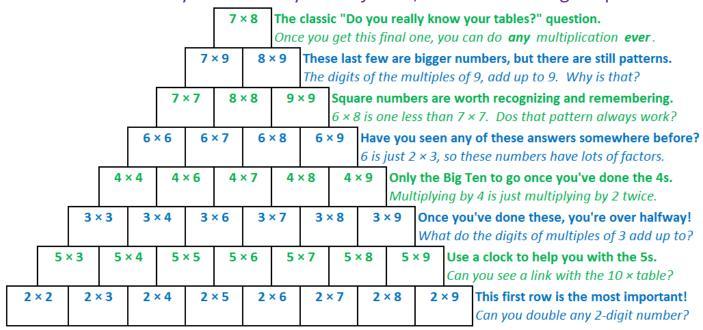


I did it! Now what? The next step is working backwards:

There are only 36 different one-digit multiplication facts to learn. Become fluent with the bottom row first, then move upwards.




Tick off boxes when you are sure you are *fluent*, and start looking for patterns:

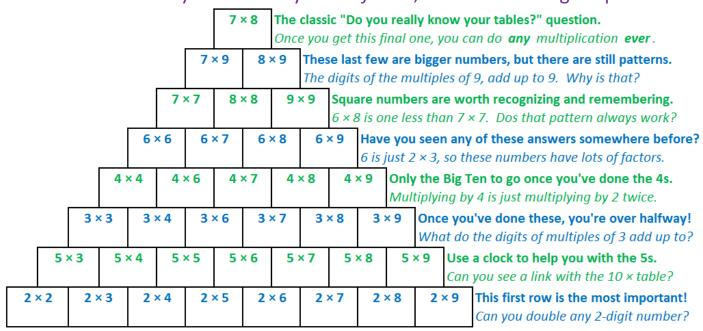


I did it! Now what? The next step is working backwards:

There are only 36 different one-digit multiplication facts to learn. Become fluent with the bottom row first, then move upwards.




Tick off boxes when you are sure you are *fluent*, and start looking for patterns:




I did it! Now what? The next step is working backwards:

There are only 36 different one-digit multiplication facts to learn. Become fluent with the bottom row first, then move upwards.



Tick off boxes when you are sure you are *fluent*, and start looking for patterns:



I did it! Now what? The next step is working backwards: